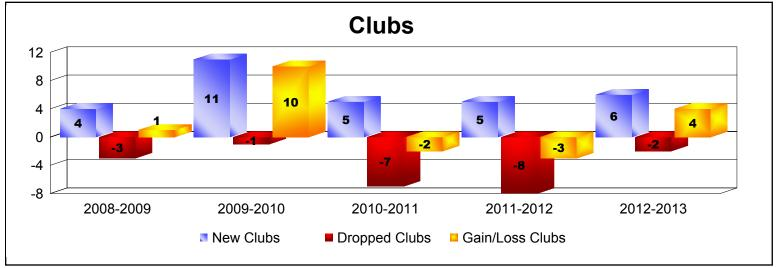
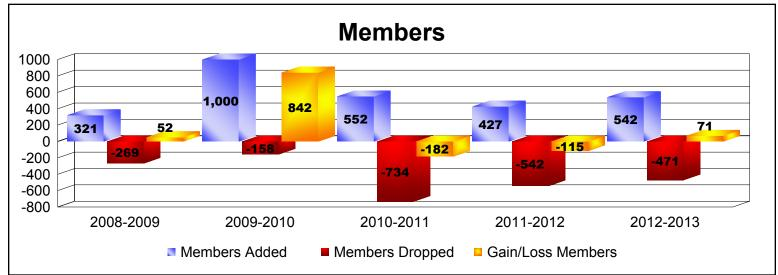
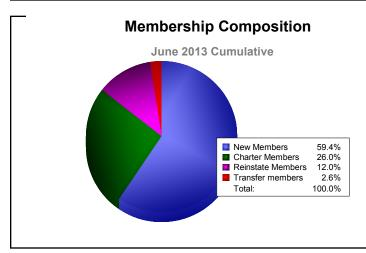
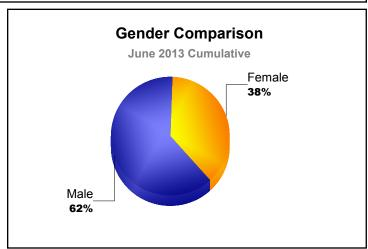
District 321B1 As of June 2013 Cumulative

Year	New Clubs	Dropped Clubs	Gain/ Loss Clubs	New Members	Charter Members	Reinstate Members	Transfer Members	Total Member Added	Total Members Dropped	Gain/ Loss Members
2008-2009	4	-3	1	203	95	13	10	321	-269	52
2009-2010	11	-1	10	686	288	20	6	1000	-158	842
2010-2011	5	-7	-2	346	122	81	3	552	-734	-182
2011-2012	5	-8	-3	276	112	36	3	427	-542	-115
2012-2013	6	-2	4	322	141	65	14	542	-471	71
Average	6	-4	2	367	152	43	7	568	-435	134









MBR0065 Page 1 of 1 9/12/2013 11:19:32AM